
# Statement of Charges for Use of System for Vattenfall Networks Limited's Distribution Networks

This statement is in a form to be approved by the Gas and Electricity Markets Authority (GEMA)







# **Version Control**

Version	Date	Description of version and any changes made	
1	31 January 2019	Submitted	
2	20 May 2019	Updated document to reflect omission of generation in the Charging Methodology	



#### **Contents**

1. Introduction	
1.1. Validity period	4
1.2. Contact details	4
2. Application and Determination of Charges	6
2.1. Supercustomer billing and payment	
2.2. Supercustomer charges	6
2.3. Site-specific billing and payment	7
2.4. Time periods for half hourly metered properties	8
2.5. Time periods for pseudo half hourly unmetered properties	8
2.6. Application of capacity charges	
2.7. Chargeable capacity	8
2.8. Exceeded capacity	9
2.9. Standby capacity for additional security on site	10
2.10. Minimum capacity levels	
2.11. Application of charges for excess reactive power	10
2.12. Incorrectly allocated charges	
2.13. Generation charges for pre-2005 designated EHV properties	12
2.14. Provision of billing data	
2.15. Out of area use of system charges	13
2.16. Licensed distribution network operator charges	13
2.17. Licence exempt distribution networks	13
2.18. Full settlement metering	
2.19. Difference metering	13
2.20. Gross settlement	
2.21. Net settlement	14
3. Schedule of Charges for Use of the Distribution System	
4. Schedule of Line Loss Factors	16
4.1. Role of line loss factors in the supply of electricity	
4.2. Calculation of line loss factors	16
4.3. Publication of line loss factors	16
5. Notes for designated EHV Properties	
5.1. EDCM network group costs	
5.2. Charges for new Designated EHV Properties	17
5.3. Charges for amended Designated EHV Properties	
5.4. Demand-side management	17
6. Electricity distribution rebates	
7. Accounting and Administration Services	
B. Charges for Electrical Plant Provided Ancillary to the Grant of Use of System	
9. Appendix 1 – Glossary	
10. Appendix 2 – Guidance notes	26
10.1. Background	26
10.2. Meter point administration	26
10.3. Your charges	
10.4. Reducing your charges	
10.5. Reactive power and reactive power charges	
10.6. Site-specific EDCM charges	28



#### 1. Introduction

This statement tells you about our charges and the reasons behind them. It has been prepared consistent with Standard Licence Condition 14 of our Electricity Distribution Licence. The main purpose of this statement is to provide our schedule of charges for the use of our Distribution System and to provide the schedule of adjustment factors that should be applied in Settlement to account for losses from the Distribution System. We have also included guidance notes in Appendix 2 to help improve your understanding of the charges we apply.

Within this statement we use terms such as 'Users' and 'Customers' as well as other terms which are identified with initial capitalisation. These terms are defined in the glossary.

The charges in this statement are calculated using the Common Distributed Charging Methodology (CDCM) for Low Voltage and High Voltage (LV and HV) Designated Properties and the Extra-high Voltage (EHV) Distribution Charging Methodology (EDCM) for Designated EHV Properties.

Separate charges are calculated depending on the characteristics of the connection and whether the use of the Distribution System is for demand or generation purposes. **Currently, we do not intend to have any customers that involve generation.** 

The application of charges to premises can usually be referenced using the Line Loss Factor Class (LLFC) contained in the charge tables. Further information on how to identify and calculate the charge that will apply for your premise is provided in the guidance notes in Appendix 2.

All charges in this statement are shown exclusive of VAT. Invoices will include VAT at the applicable rate.

The annexes that form part of this statement are also available in spreadsheet format. This spreadsheet contains supplementary information used for charging purposes and a simple model to assist you to calculate charges. This spreadsheet can be downloaded at: <a href="https://networks.vattenfall.co.uk">https://networks.vattenfall.co.uk</a>

#### 1.1. Validity period

This charging statement is valid for services provided between the effective from date and the effective to date stated on the front of the statement. The statement remains valid between those dates until updated by a revised version or superseded by a statement with a later effective from date.

When using this charging statement care should be taken to ensure that the statement or statements covering the period that is of interest are used.

Notice of any revision to the statement will be provided to Users of our Distribution System. The latest statements can be downloaded from <a href="https://networks.vattenfall.co.uk">https://networks.vattenfall.co.uk</a>

#### 1.2. Contact details

If you have any questions about this statement please contact us at this address:

Vattenfall Networks Limited Beaumont Bridge House 181 Queen Victoria Street London EC4V 4EG

Or at UK-networks@vattenfall.com



All enquiries regarding connection agreements and changes to maximum capacities should be addressed to:

Vattenfall Networks Limited Beaumont Bridge House 181 Queen Victoria Street London EC4V 4EG

Or at <a href="mailto:UK-networks@vattenfall.com">UK-networks@vattenfall.com</a>

For all other queries please contact our general enquiries phone service at +44 (0)20 3955 5140



# 2. Application and Determination of Charges

The following section details how the charges in this statement are applied and billed to Users of our Distribution System.

We utilise two billing approaches depending on the type of metering data received. The 'Supercustomer' approach is used for Non-Half-Hourly (NHH) metered, NHH unmetered, or aggregated Half-Hourly (HH) metered premises. The 'Site-specific' approach is used for HH metered or pseudo HH unmetered premises.

Typically NHH metered or HH metered premises with whole current Metering Systems are domestic and small businesses, premises with non-domestic Current Transformer (CT) Metering Systems are generally larger businesses or industrial sites and unmetered premises are usually street lights.

#### 2.1. Supercustomer billing and payment

Supercustomer billing and payment applies to metering points registered as NHH metered, NHH unmetered or aggregated HH metered. The Supercustomer approach makes use of aggregated data obtained from Suppliers using the 'Non Half Hourly Distribution Use of System (DUoS) Report' data flow.

Invoices are calculated on a periodic basis and sent to each User for whom we transport electricity through our Distribution System. Invoices are reconciled over a period of approximately 14 months to reflect later and more accurate consumption figures.

The charges are applied on the basis of the LLFC assigned to a Metering Point Administration Number (MPAN), and the units consumed within the time periods specified in this statement. These time periods may not necessarily be the same as those indicated by the Time Pattern Regimes (TPRs) assigned to the Standard Settlement Configuration (SSC). All LLFCs are assigned at our sole discretion, based on the tariff application rules set out in the appropriate charging methodology or elsewhere in this statement. Please refer to the section 'Incorrectly allocated charges' if you believe the allocated LLFC or tariff is incorrect.

#### 2.2. Supercustomer charges

Supercustomer charges include the following components:

- A fixed charge pence/MPAN/day; there will be only one fixed charge applied to each MPAN; and
- Unit charges pence/kwh; more than unit charge may apply depending on the type of tariff for which the MPAN is registered.

Users who supply electricity to a Customer whose MPAN is registered as Measurement Class A, B, F or G will be allocated the relevant charge structure set out in Annex 1.

Measurement Class A charges apply to Exit/Entry Points where NHH metering is used for Settlement.

Measurement class B charges apply to Exit Points deemed to be suitable as Unmetered Supplies as permitted in the Electricity (Unmetered Supply) Regulations 2001 and where operated in accordance with Balancing and Settlement Code (BSC) procedure 520.

Measurement Class F charges apply to Exit/Entry Points at domestic premises where HH metering for Settlement.

Measurement Class G charges apply to Exit/Entry Points at non-domestic premises with whole current metering systems where HH metering is used for Settlement.

Identification of the appropriate charge can be made by cross-reference to the LLFC.



Valid Settlement PC/SSC/Meter Timeswitch Code (MTC) combinations for LLFCs where the Metering System is Measurement Class A and B are detailed in Market Domain Data (MDD).

Where an MPAN has an invalid Settlement combination, the 'Domestic Unrestricted' fixed and unit charges will be applied as default until the invalid combination is corrected. Where there are multiple SSC/TPR combinations, the default 'Domestic Unrestricted' fixed and unit charges will be applied for each invalid SSC/TPR combination.

The time periods for unit charges where the Metering System is Measurement Class A and B are as specified by the SSC. To determine the appropriate charge rate for each SSC/TPC a lookup table is provide in the spreadsheet that accompanies this statement.

The time periods for unit charges where the Metering System is Measurement Class F and G are set out in the table 'Time Bands for Half Hourly Metered Properties' in Annex 1.

The 'Domestic Off-Peak' and Small Non-Domestic Off-Peak' charges are additional to either an unrestricted or a two-rate charge.

#### 2.3. Site-specific billing and payment

Site-specific billing and payment applies to Measurement Class C, D, and E Metering Systems. The site-specific billing and payment approach to Use of System (UoS) billing makes use of HH metering data at premises level received through Settlement.

Invoices are calculated on a periodic basis and sent to each User for whom we transport electricity through our Distribution System. Where an account is based on estimated data, the account shall be subject to any adjustment that may be necessary following the receipt of actual data from the User.

The charges are applied on the basis of the LLFCs assigned to the MPAN (or the Metering System Identifier (MSID) for Central Volume Allocation (CVA) sites), and the units consumed within the time periods specified in this statement. Where MPANs have not been associated, for example when multiple points of connection fed from different sources are used for a single site, the relevant number of fixed charges will be applied.

All LLFCs are assigned at out sole discretion, based on the tariff application rules set out in the appropriate charging methodology or elsewhere in this statement. Please refer to the section 'Incorrectly allocated charges' if you believe the allocated LLFC or tariff is incorrect. Where an incorrectly applied LLFC is identified, we may at our sole discretion apply the correct LLFC and/or charges.

Site-specific billed charges may include the following components:

- a fixed charge, pence/MPAN/day or pence/MSID/day;
- a capacity charge, pence/kVA/day, for Maximum Import Capacity (MIC) and/or Maximum Export Capacity (MEC);
- an excess capacity charge, pence/kVA/day, if a site exceeds its MIC and/or MEC;
- unit charges, pence/kWh, more than one unit charge may be applied; and
- an excess reactive power charge, pence/kVArh, for each unit in excess of the reactive charge threshold

Users who wish to supply electricity to Customers whose Metering System is Measurement Class C, D or E or is settled via CVA will be allocated the relevant charge structure dependent upon the voltage and location of the Metering Point.

Measurement Class C, E or CVA charges apply to Exit/Entry Points where HH metering data is used for Settlement purposes for non-domestic sites that have CT metering.



Measurement Class D charges apply to Exit Points deemed to be suitable as Unmetered Supplies as permitted in the Electricity (Unmetered Supply) Regulations 2001 and where operated in accordance with BSC procedure 520.

Fixed charges are generally levied on a pence per MPAN/MSID per day basis. Where two or more HH MPANs/MSIDs are located at the same point of connection (as identified in the Connection Agreement), with the same LLFC, and registered to the same Supplier, only one daily fixed charge will be applied.

LV and HV Designated Properties will be charged in accordance with the CDCM and allocated the relevant charge structure set out in Annex 1.

LV and HV Designated Properties which utilise a combination of intermittent or non-intermittent generation technologies metered through a single MPAN/MSID will be allocated the non-intermittent generation tariff unless the combined installed capacity, as evidenced in ratings contained in the Connection Agreement, for intermittent generation technologies is higher than the combined installed capacity for Non-Intermittent generation technologies, in which case the intermittent generation tariff will be allocated. **Currently, we do not intend to have any customers that involve generation.** 

Designated EHV Properties will be charged in accordance with the EDCM and allocated the relevant charge structure set out in Annex 2.

Where LV and HV Designated Properties or Designated EHV Properties have more than one point of connection (as identified in the Connection Agreement) then separate charges will be applied to each point of connection.

Due to the seasonal nature of charges for Unmetered Supplies, changes between Measurement Classes B and D (or vice versa) shall not be agreed except with effect from 1 April in any charging year.

#### 2.4. Time periods for half hourly metered properties

The time periods for the application of unit charges to LV and HV Designated Properties that are HH metered are detailed in Annex 1. We have not issued a notice to change the time bands.

The time periods for the application of unit charges to Designated EHV Properties are detailed in Annex 2. We have not issued a notice to change the time bands.

### 2.5. Time periods for pseudo half hourly unmetered properties

The time periods for the application of unit charges to Unmetered Supply Exit Points that are pseudo HH metered are detailed in Annex 1. We have not issued a notice to change the time bands.

#### 2.6. Application of capacity charges

The following sections explain the application of capacity charges and exceeded capacity charges.

#### 2.7. Chargeable capacity

The chargeable capacity is, for each billing period, the MIC/MEC, as detailed below.

The MIC/MEC will be agreed with us at the time of connection or pursuant to a later change in requirements. Following such an agreement (be it at the time of connection or later) no reduction in MIC/MEC will be allowed for a 12 month period.



Reductions to the MIC and/or MEC may only be permitted once in a 12 month period. Where the MIC and/or MEC is reduced the new lower level will be agreed with reference to the level of the Customer's maximum demand. The new MIC and/or MEC will be applied from the start of the next billing period after the date that the request was received. It should be noted that, where a new lower level is agreed, the original capacity may not be available in the future without the need for network reinforcement and associated charges.

In the absence of an agreement, the chargeable capacity, save for error or omission, will be based on the last MIC and/or MEC previously agreed by the distributor for the relevant premise's connection. A Customer can seek to agree or vary the MIC and/or MEC by contacting us using the contact details in section 1.

#### 2.8. Exceeded capacity

Where a Customer takes additional unauthorised capacity over and above the MIC/MEC, the excess will be classed as exceeded capacity. The exceeded portion of the capacity will be charged at the excess capacity charge p/kVA/day rate, based on the difference between the MIC/MEC and the actual capacity used. This will be charged for the full duration of the billing period in which the breach occurs.

#### **Demand exceeded capacity**

Demand Exceeded Capacity =  $\max(2 * \sqrt{AI^2 + \max(RI, RE)^2} - MIC, 0)$ 

Where:

AI = Active import (kWh)

RI = Reactive import (kVArh)

RE = Reactive export (kVArh)

MIC = Maximum import capacity (kVA)

Only reactive import and reactive export values occurring at times of active import are used in the calculation. Where data for two or more MPANs is aggregated for billing purposes, the HH consumption values are summed prior to the calculation above. For sites which are importing and exporting in the same HH, i.e. where active import is not equal to zero and active export is not equal to zero, use zero for reactive import and reactive export when calculating capacity taken.

This calculation is completed for every half hour and the maximum value from the billing period is applied.

#### **Generation exceeded capacity**

Generation Exceeded Capacity =  $\max(2 * \sqrt{AE^2 + \max(RI, RE)^2} - MEC, 0)$ 

Where:

AE = Active import (kWh)

RI = Reactive import (kVArh)

RE = Reactive export (kVArh)

MEC = Maximum export capacity (kVA)

Only reactive import and reactive export values occurring at times of active export are used in the calculation. Where data for two or more MPANs is aggregated for billing purposes the HH consumption values occurring at times of kWh export are summed prior to the calculation above. For sites which are importing and exporting in the same HH, i.e. where active import is not equal to zero and active export is not equal to zero, use zero for reactive import and reactive export when calculating capacity taken.

This calculation is completed for every half hour and the maximum value from the billing period is applied. **Currently, we do not intend to have any customers that involve generation** 



#### 2.9. Standby capacity for additional security on site

Where standby capacity charges are applied, the charge will be set at the same rate as that applied to normal MIC. Should a Customer's request for additional security of supply require the provision of capacity from two different sources, we reserve the right to charge for the capacity held at each source.

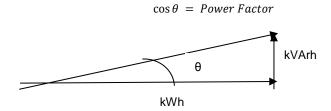
#### 2.10. Minimum capacity levels

There is no minimum capacity threshold.

#### 2.11. Application of charges for excess reactive power

When an individual HH metered MPAN's reactive power (measured in kVArh) at LV and HV Designated Properties exceeds 33% of its total active power (measured in kWh), excess reactive power charges will apply. This threshold is equivalent to an average power factor of 0.95 during the period. Any reactive units in excess of the 33% threshold are charged at the rate appropriate to the particular charge.

Power Factor is calculated as follows:



The chargeable reactive power is calculated as follows:

#### Demand chargeable reactive power

Demand chargeable kVArh = 
$$\max \left[ \max(RI, RE) - \left[ AI \times \sqrt{\left( \frac{1}{0.95^2} - 1 \right)} \right], 0 \right]$$

Where:

AI = Active import (kWh)

RI = Reactive import (kVArh)

RE = Reactive export (kVArh)

Only reactive import and reactive export values occurring at times of active import are used in the calculation. Where data for two or more MPANs is aggregated for billing purposes the HH consumption values are summated prior to the calculation above. For sites which are importing and exporting in the same HH i.e. where active import is not equal to zero and active export is not equal to zero, no calculation for that HH is made and the result for that HH would be zero.

The square root calculation will be to two decimal places.

This calculation is completed for every half hour and the values summated over the billing period.



#### Generation chargeable reactive power

Generation chargeable kVArh = 
$$\max \left[ \max(RI, RE) - \left[ AE \times \sqrt{\frac{1}{0.95^2} - 1} \right) \right], 0 \right]$$

Where:

AI = Active import (kWh) RI = Reactive import (kVArh) RE = Reactive export (kVArh)

Only reactive import and reactive export values occurring at times of active export are used in the calculation. Where data for two or more MPANs is aggregated for billing purposes the HH consumption values are summated prior to the calculation above. For sites which are importing and exporting in the same HH i.e. where active import is not equal to zero and active export is not equal to zero, no calculation for that HH is made and the result for that HH would be zero.

The square root calculation will be to two decimal places.

This calculation is completed for every half hour and the values summated over the billing period.

Currently, we do not intend to have any customers that involve generation.

#### 2.12. Incorrectly allocated charges

It is our responsibility to apply the correct charges to each MPAN/MSID. The allocation of charges is based on the voltage of connection, import/export details, metering information and, for some tariffs, the metering location. Where an MPAN/MSID is used for export purposes, the type of generation (intermittent or non-intermittent) also determines the allocation of charges (currently, we do not intend to have any customers that involve generation).

We are responsible for deciding the voltage of connection. Generally, this is determined by where the metering is located and where responsibility for the electrical equipment transfers from us to the connected Customer.

The Supplier determines and provides us with the metering information and data. This enables us to allocate charges where there is more than one charge per voltage level. The metering information and data is likely to change over time if, for example, a Supplier changes from a two rate meter to a single rate meter. When we are notified this has happened we will change the allocation of charges accordingly.

If it has been identified that a charge may have been incorrectly allocated due to the metering information and/or data then a request for investigation should be made to the Supplier.

Where it has been identified that a charge may have been incorrectly allocated due to the voltage of connection, import/export details or metering location then a request to investigate the applicable charges should be made to us. Requests from persons other than the Customer or the current Supplier must be accompanied by a Letter of Authority from the Customer; the current Supplier must also acknowledge that they are aware a request has been made. Any request must be supported by an explanation of why it is believed that the current charge should be changed, along with supporting information including, where appropriate, photographs of metering positions or system diagrams. Any request to change the current charge that also includes a request for backdating must include justification as to why it is considered appropriate to backdate the change.

An administration charge (covering our reasonable costs) may be made if a technical assessment or site visit is required, but we will not apply any charge where we agree to the change request.

Where we agree that the current LLFC/charge should be changed, then we will allocate the appropriate set of charges for the connection. Any adjustment will be applied from the date of the request, back to the date of the incorrect allocation



or; up to the maximum period specified by the Limitation Act (1980) in England and Wales, which covers a six year period from the date of request, and the Prescription and Limitation (Scotland) Act 1973, which covers a five year period from the date of request; whichever is the shorter.

Any credit or additional charge will be issued to the relevant Supplier(s) who were effective during the period of the change.

Should we reject the request a justification will be provided to the requesting party. We shall not unreasonably withhold or delay any decision on a request to change the charges applied and would expect to confirm our position on the request within three months from the date of request.

#### 2.13. Generation charges for pre-2005 designated EHV properties

Designated EHV Properties that were connected to the distribution system under a pre-2005 connection charging policy are eligible for exemption from UoS charges for generation unless one of the following criteria has been met:

- 25 years have passed since their first energisation/connection date (i.e. Designated EHV Properties with connection agreements dated prior to 1 April 2005, and for which 25 years has passed since their first energisation/connection date will receive use of system charges for generation from the next charging year following the expiry of their 25 years exemption, (starting 1 April); or
- the person responsible for the Designated EHV Property has provided notice to us that they wish to opt in to UoS charges for generation.

If a notice to opt in has been provided there will be no further opportunity to opt out.

Furthermore, if an exempt Customer makes an alteration to its export requirement then the Customer may be eligible to be charged for the additional capacity required or energy imported or exported. For example, where a generator increases its export capacity the incremental increase in export capacity will attract UoS charges as with other non-exempt generators.

Currently, we do not intend to have any customers that involve generation.

#### 2.14. Provision of billing data

Where HH metering data is required for UoS charging and this is not provided in accordance with the BSC or the Distribution Connection and Use of System Agreement (DCUSA), such metering data shall be provided to us by the User of the system in respect of each calendar month within five working days of the end of that calendar month.

The metering data shall identify the amount of energy conveyed across the Metering System in each half hour of each day and shall separately identify active and reactive import and export. Metering data provided to us shall be consistent with that received through the metering equipment installed.

Metering data shall be provided in an electronic format specified by us from time to time and, in the absence of such specification, metering data shall be provided in a comma-separated text file in the format of Master Registration Agreement (MRA) data flow D0275 (as agreed with us). The data shall be emailed to <a href="https://www.usence.com/wsa

We require details of reactive power imported or exported to be provided for all Measurement Class C and E sites. It is also required for CVA sites and Exempt Distribution Network boundaries with difference metering. We reserve the right to levy a charge on Users who fail to provide such reactive data. In order to estimate missing reactive data, a power factor of 0.9 lag will be applied to the active consumption in any half hour.



#### 2.15. Out of area use of system charges

We do not have a Distribution Services Area.

#### 2.16. Licensed distribution network operator charges

Licensed Distribution Network Operator (LDNO) charges are applied to LDNOs who operate Embedded Networks within our Distribution Services Area.

The charge structure for LV and HV Designated Properties embedded in networks operated by LDNOs will mirror the structure of the All-the-way Charge and is dependent upon the voltage of connection of each embedded network to the host DNO's network. The same charge elements will apply as those that match the LDNO's end Customer charges. The relevant charge structures are set out in Annex 4.

Where a NHH metered MPAN has an invalid Settlement combination, the 'LDNO HV: Domestic Unrestricted' fixed and unit charges will be applied as default until the invalid combination is corrected. Where there are multiple SSC/TPR combinations, the default 'LDNO HV: Domestic Unrestricted' fixed and unit charges will be applied for each invalid SSC/TPR combination.

The charge structure for Designated EHV Properties embedded in networks operated by LDNOs will be calculated individually using the EDCM. The relevant charge structures are set out in Annex 2.

For Nested Networks the relevant charging principles set out in DCUSA Schedule 21 will apply.

#### 2.17. Licence exempt distribution networks

The Electricity and Gas (Internal Market) Regulations 2011 introduced new obligations on owners of licence exempt distribution networks (sometimes called private networks) including a duty to facilitate access to electricity and gas suppliers for customers within those networks.

When Customers (both domestic and commercial) are located within a licence exempt distribution network and require the ability to choose their own Supplier this is called 'third party access'. These embedded Customers will require an MPAN so that they can have their electricity supplied by a Supplier of their choice.

Licence exempt distribution networks owners can provide third party access using either full settlement metering or the difference metering approach.

#### 2.18. Full settlement metering

This is where a licence exempt distribution network is set up so that each embedded installation has an MPAN and Metering System and therefore all Customers purchase electricity from their chosen Supplier. In this case there are no Settlement Metering Systems at the boundary between the licensed Distribution System and the exempt distribution network.

In this approach our UoS charges will be applied to each MPAN.

#### 2.19. Difference metering

This is where one or more, but not all, Customers on a licence exempt distribution network choose their own Supplier for electricity supply to their premises. Under this approach the Customers requiring third party access on the exempt distribution network will have their own MPAN and must have a HH Metering System.



#### 2.20. Gross settlement

Where one of our MPANs is embedded within a licence exempt distribution network connected to our Distribution System, and difference metering is in place for Settlement purposes and we receive gross measurement data for the boundary MPAN, we will continue to charge the boundary MPAN Supplier for use of our Distribution System. No charges will be levied by us directly to the Customer or Supplier of the embedded MPAN(s) connected within the licence exempt distribution network.

We require that gross metered data for the boundary of the connection is provided to us. Until a new industry data flow is introduced for the sending of such gross data, gross metered data shall:

- be provided in a text file in the format of the D0036 MRA data flow;
- the text file shall be emailed to <a href="UK-networks@vattenfall.com">UK-networks@vattenfall.com</a>;
- the title of the email should also contain the phrase ross data or difference metered private network;
- the text file and the title of the email shall contain the metering reference specified by us in place of the Settlement MPAN, i.e. a dummy alphanumeric reference to enable the relating of the gross metered data to a given boundary MPAN; and
- the text filename shall be formed of the metering reference specified by us followed by a hyphen and followed by a timestamp in the format and followed by a timestamp in the format YYYYMMDDHHMMSS and followed by ".txt";

For the avoidance of doubt, the reduced difference metered measurement data for the boundary connection that is to enter Settlement should continue to be sent using the Settlement MPAN.

#### 2.21. Net settlement

Where one of our MPANs is embedded within a licence exempt distribution network connected to one of our Distribution Systems, and difference metering is in place for Settlement purposes, and we **do not** receive gross measurement data for the boundary MPAN, we will charge the boundary MPAN Supplier based on the net measurement for use of our Distribution System. Charges will also be levied directly to the Supplier of the embedded MPAN(s) connected within the licence exempt distribution network based on the actual data received.

The charges applicable for the embedded MPANs are unit charges only. These will be the same values as those at the voltage of connection to the licence exempt distribution network and are shown in Annex n. The fixed charge and capacity charge, at the agreed MIC/MEC of the boundary MPAN, will be charged to the boundary MPAN Supplier.



# 3. Schedule of Charges for Use of the Distribution System

Tables listing the charges for use of our Distribution System are published in the annexes to this document.

These charges are also listed in a spreadsheet which is published with this statement and can be downloaded at <a href="https://networks.vattenfall.co.uk">https://networks.vattenfall.co.uk</a>.

Annex 1 contains charges applied to LV and HV Designated Properties.

Annex 2 contains the charges applied to our Designated EHV Properties and charges applied to LDNOs for Designated EHV Properties connected within their embedded Distribution System.

Annex 3 contains details of any preserved and additional charges that are valid at this time. Preserved charges are mapped to an appropriate charge and are closed to new Customers.

Annex 4 contains the charges applied to LDNOs in respect of LV and HV Designated Properties connected in their embedded Distribution System.



#### 4. Schedule of Line Loss Factors

#### 4.1. Role of line loss factors in the supply of electricity

Electricity entering or exiting our Distribution System is adjusted to take account of energy that is lost as it is distributed through the network. This adjustment does not affect distribution charges but is used in energy settlement to take metered consumption to a notional grid supply point so that Suppliers' purchases take account of the energy lost on the Distribution System.

We are responsible for calculating the Line Loss Factors (LLFs) and providing these to Elexon. Elexon is the company that manages the BSC. This code covers the governance and rules for the balancing and settlement arrangements.

LLFs are used to adjust the Metering System volumes to take account of losses on the Distribution System.

#### 4.2. Calculation of line loss factors

LLFs are calculated in accordance with BSC procedure 128. BSCP128 sets out the procedure and principles with which our LLF methodology must comply. It also defines the procedure and timetable by which LLFs are reviewed and submitted.

LLFs are calculated for a set number of time periods during the year using either a generic or site-specific method. The generic method is used for sites connected at LV or HV and the site-specific method is used for sites connected at EHV or where a request for site-specific LLFs has been agreed. Generic LLFs will be applied as a default to all new EHV sites until sufficient data is available for a site-specific calculation.

The definition of EHV used for LLF purposes differs from the definition used for defining Designated EHV Properties in the EDCM. The definition used for LLF purposes can be found in our LLF methodology.

The Elexon website http://www.elexon.co.uk/reference/technicaloperations/losses/ contains more information on LLFs. This page also has links to BSCP128 and to our LLF methodology.

#### 4.3. Publication of line loss factors

The LLFs used in Settlement are published on the Elexon portal website, www.elexonportal.co.uk. The website contains the LLFs in standard industry data formats and in a summary form. A user guide with details on registering and using the portal is also available.

The BSCP128 sets out the timetable by which LLFs are submitted and audited. The submission and audit occurs between September and December in the year prior to the LLFs becoming effective. Only after the completion of the audit at the end of December and BSC approval are the final LLFs published.

Illustrative LLFs based on the latest submitted LLFs are provided in Annex 5 of this statement. These illustrative LLFs are provided with reference to the metered voltage or associated LLFC for generic LLFs and by reference to the LLFCs for site-specific LLFs. Each LLF is applicable to a defined time period.

As this charging statement is published a complete year before the LLFs have been published it is important to note that the LLFs provided in this statement are for illustration only and may be revised during the BSCP128 process.

When using the tables in Annex 5, reference should be made to the LLFC allocated to the MPAN to find the appropriate values.



# 5. Notes for designated EHV Properties

#### 5.1. EDCM network group costs

We do not currently have any EDCM network group costs for our own systems. EDCM network group costs from host DNO systems are published in their charging statements.

These are illustrative of the modelled costs at the time that this statement was published. A new connection will result in changes to current network utilisations, which will then form the basis for future prices. The charge determined in this statement will not necessarily be the charge in subsequent years because of the interaction between new and existing network connections and any other changes made to our Distribution System which may affect charges.

#### 5.2. Charges for new Designated EHV Properties

Charges for any new Designated EHV Properties calculated after publication of the current statement will be published on our website in an addendum to that statement as and when necessary. The addendum will include charge information of the type found in Annex 2, and LLFs as found in Annex 5.

The form of the addendum is detailed in Annex 6 to this statement.

The addendum will also be sent to all relevant DCUSA parties (i.e. the registered Supplier) and where requested the Customer.

The new Designated EHV Properties' charges will be added to Annex 2 in the next full statement released

#### 5.3. Charges for amended Designated EHV Properties

Where an existing Designated EHV Property is modified and energised in the charging year, we may revise the EDCM charges for the modified Designated EHV Property. If revised charges are appropriate, an addendum will be sent to all relevant parties and published as a revised 'Schedule of Charges and Other Tables' spreadsheet on our website. The modified Designated EHV Property charges will be added to Annex 2 in the next full statement released

#### 5.4. Demand-side management

New or existing Designated EHV Property Customers may wish to offer part of their MIC to be interruptible by us (for active network management purposes other than normal planned or unplanned outages) in order to benefit from any reduced UoS charges calculated using the EDCM.

Several options exist in which we may agree for some or the entire MIC to be interruptible. Under the EDCM the applicable demand capacity costs would be based on the MIC minus the capacity subject to interruption. If you are interested in making part or all of your MIC interruptible as an integral irrevocable feature of a new connection or modification to an existing connection, you should in the first instance contact our connections function by email at: UK-networks@vattenfall.com

You must make an express statement in your application that you have an interest in some or all of the import capacity being interruptible for active network management purposes. If you are proactively interested in voluntarily but revocably offering to make some or all of your existing connection's MIC interruptible you should in the first instance contact us by email.



# 6. Electricity distribution rebates

We have neither given nor announced any DUoS rebated to Users in the 12 months preceding the date of publication of this revision of the statement.



# 7. Accounting and Administration Services

We reserve the right to impose payment default remedies. The remedies are as set out in DCUSA where applicable or else as detailed in the following paragraph.

If any invoices that are not subject to a valid dispute remain unpaid on the due date, late payment interest (calculated at base rate plus 8%) and administration charges may be imposed.

Our administration charges are detailed in the following table. These charges are set at a level which is in line with the Late Payment of Commercial Debts Act.

Size of unpaid debt	Late payment fee
Up to £999.99	£40.00
£1,000 to £9,999.99	£70.00
£10,000 or more	£100.00



# 8. Charges for Electrical Plant Provided Ancillary to the Grant of Use of System

None



# 9. Appendix 1 – Glossary

The following definitions, which can extend to grammatical variations and cognate expressions, are included to aid understanding:

Definition	
A charge that is applicable to an end user rather than an LDNO. An end user in this context is a Supplier/User who has a registered MPAN or MSID and is using the Distribution System to transport energy on behalf of a Customer.	
The BSC contains the governance arrangements for electricity balancing and settlement in Great Britain. An overview document is available from www.elexon.co.uk/ELEXON Documents/trading_arrangements.pdf.	
The CDCM used for calculating charges to Designated Properties as required by standard licence condition 13A of the electricity distribution licence.	
As defined in the BSC.	
A person to whom a User proposes to supply, or for the time being supplies, electricity through an exit point, or from who, a User or any relevant exempt supplier, is entitled to recover charges, compensation or an account of profits in respect of electricity supplied through an exit point;  Or	
A person from whom a User purchases, or proposes to purchase, electricity, at an entry point (who may from time to time be supplied with electricity as a Customer of that User (or another electricity supplier) through an exit point). Designated EHV Properties As defined in standard condition 13B of the electricity distribution licence. Designated Properties As defined in standard condition 13A of the electricity distribution licence.	
As defined in standard condition 13B of the electricity distribution licence.	
As defined in standard condition 13A of the electricity distribution licence.	
These are unique IDs that can be used, with reference to the MPAN, to identify your LDNO. The charges for other network operators can be found on their website	
The DCUSA is a multi-party contract between the licensed electricity distributors, suppliers, generators and Offshore Transmission Owners of Great Britain. It is a requirement that all licensed electricity distributors and suppliers become parties to the DCUSA.	



Distribution Network Operator (DNO)	An electricity distributor that operates one of the 14 distribution services areas and in whose electricity distribution licence the requirements of Section B of the standard conditions of that licence have effect.
Distribution Services Area	The area specified by the Gas and Electricity Markets Authority within which each DNO must provide specified distribution services.
Distribution System	The system consisting (wholly or mainly) of electric lines owned or operated by an authorised distributor that is used for the distribution of electricity from Grid Supply Points or generation sets or other entry points to the points of delivery to Customers or Users or any transmission licensee in its capacity as operator of that licensee's transmission system or the Great Britain (GB) transmission system and includes any remote transmission assets (owned by a transmission licensee within England and Wales) that are operated by that authorised distributor and any electrical plant, electricity meters, and metering equipment owned or operated by it in connection with the distribution of electricity, but does not include any part of the GB transmission system.
EHV Distribution Charging Methodology (EDCM)	The EDCM used for calculating charges to Designated EHV Properties as required by standard licence condition 13B of the Electricity Distribution Licence.
Electricity Distribution Licence	The Electricity Distribution Licence granted or treated as granted pursuant to section 6(1) of the Electricity Act 1989.
Electricity Distributor	Any person who is authorised by an Electricity Distribution Licence to distribute electricity.
Embedded LDNO	This refers to an LDNO operating a distribution network which is embedded within another distribution network.
Embedded Network	An electricity Distribution System operated by an LDNO and embedded within another distribution network.
Entry Point	A boundary point at which electricity is exported onto a Distribution System from a connected installation or from another Distribution System, not forming part of the total system (boundary point and total system having the meaning given to those terms in the BSC).
Exit Point	A point of connection at which a supply of electricity may flow from the Distribution System to the Customer's installation or User's installation or the Distribution System of another person.
Extra-High Voltage (EHV)	Nominal voltages of 22kV and above.
Gas and Electricity Markets Authority (GEMA)	As established by the Utilities Act 2000.
Grid Supply Point (GSP)	A metered connection between the National Grid Electricity Transmission system and the licensee's distribution system at which electricity flows to or from the Distribution System.



GSP group	A distinct electrical system that is supplied from one or more GSPs for which total supply into the GSP group can be determined for each half hour.
High Voltage (HV).	Nominal voltages of at least 1kV and less than 22kV
Invalid Settlement Combination	A Settlement combination that is not recognised as a valid combination in market domain data - see <a href="https://www.elexonportal.co.uk/MDDVIEWER">https://www.elexonportal.co.uk/MDDVIEWER</a> .
kVA	Kilovolt amperes.
kVArh	Kilovolt ampere reactive hour.
kW	Kilowatt
kWh	Kilowatt hour (equivalent to one "unit" of electricity).
Licensed Distribution Network Operator (LDNO)	The holder of a licence in respect of distribution activities in Great Britain.
Line Loss Factor (LLF)	The factor that is used in Settlement to adjust the metering system volumes to take account of losses on the Distribution System.
Line Loss Factor Class (LLFC)	An identifier assigned to an SVA metering system which is used to assign the LLF and use of system charges.
Load Factor	annual consumption (kWh) / [maximum demand (kW)× hours in year]
Low Voltage (LV)	Nominal voltages below 1kV.
Market Domain Data (MDD)	MDD is a central repository of reference data available to all Users involved in Settlement. It is essential to the operation of SVA trading arrangements.
Maximum Export Capacity (MEC)	The MEC of apparent power expressed in kVA that has been agreed can flow through the entry point to the Distribution System from the Customer's installation as specified in the connection agreement.
Maximum Import Capacity (MIC)	The MIC of apparent power expressed in kVA that has been agreed can flow through the exit point from the Distribution System to the Customer's installation as specified in the connection agreement.
Measurement Class	A classification of metering systems used in the BSC which indicates how consumption is measured, i.e.:
	Measurement class A – non-half-hourly metering equipment;
	Measurement class B – non-half-hourly unmetered supplies;
	Measurement class C – half-hourly metering equipment at or above 100kW premises;



	Macauramant along D. half havely connected a small accord
	Measurement class D – half-hourly unmetered supplies; and
	Measurement class E – half-hourly metering equipment below 100kW premises, and from 5 November 2015, with current transformer
	Measurement class F – half hourly metering equipment at below 100kW premises with current transformer or whole current, and at domestic premises
	Measurement class G – half hourly metering equipment at below 100kW premises with whole current and not at domestic premises
Meter Timeswitch Code (MTC)	MTCs are three digit codes allowing suppliers to identify the metering installed in Customers' premises. They indicate whether the meter is single or multi-rate, prepayment or credit, or whether it is 'related' to another meter. Further information can be found in MDD.
Metering Point	The point at which electricity that is exported to or imported from the licensee's Distribution System is measured, is deemed to be measured, or is intended to be measured and which is registered pursuant to the provisions of the MRA. For the purposes of this statement, GSPs are not 'metering points'.
Metering Point Administration Number (MPAN)	A number relating to a Metering Point under the MRA.
Metering System	Particular commissioned metering equipment installed for the purposes of measuring the quantities of exports and/or imports at the exit point or entry point.
Metering System Identifier (MSID)	MSID is a term used throughout the BSC and its subsidiary documents and has the same meaning as MPAN as used under the MRA.
Master Registration Agreement (MRA)	The MRA is an Agreement that sets out terms for the provision of Metering Point Administration Services (MPAS) Registrations, and procedures in relation to the Change of Supplier to any premise/metering point.
Nested Networks	This refers to a situation where there is more than one level of Embedded Network and therefore nested Distribution Systems between LDNOs (e.g. host DNO -> primary nested DNO -> secondary nested DNO -> customer).
Ofgem	Office of Gas and Electricity Markets – Ofgem is governed by GEMA and is responsible for the regulation of the distribution companies.
Profile Class (PC)	A categorisation applied to NHH MPANs and used in Settlement to group Customers with similar consumption patterns to enable the calculation of consumption profiles.
Settlement	The determination and settlement of amounts payable in respect of charges (including reconciling charges) in accordance with the BSC.



Settlement Class (SC)	The combination of Profile Class, Line Loss Factor Class, Time Pattern Regime and Standard Settlement Configuration, by Supplier within a GSP group and used for Settlement.
Standard Settlement Configuration (SSC)	A standard metering configuration relating to a specific combination of Time Pattern Regimes.
Supercustomer	The method of billing Users for use of system on an aggregated basis, grouping together consumption and standing charges for all similar NHH metered Customers or aggregated HH metered Customers.
Supercustomer DUoS Report	A report of profiled data by Settlement Class providing counts of MPANs and units consumed.
Supplier	An organisation with a supply licence responsible for electricity supplied to and/or exported from a metering point.
Supplier Volume Allocation (SVA)	As defined in the BSC.
Time Pattern Regime (TPR)	The pattern of switching behaviour through time that one or more meter registers follow.
Unmetered Supplies	Exit points deemed to be suitable as unmetered supplies as permitted in the Electricity (Unmetered Supply) Regulations 2001 and where operated in accordance with BSC procedure 52010.
Use of System Charges	Charges which are applicable to those parties which use the Distribution System. User Someone that has a use of system agreement with the DNO e.g. a supplier, generator or other DNO.
User	Someone that has a use of system agreement with the DNO e.g. a supplier, generator or other DNO.

Vattenfall Networks Limited Registered in England & Wales Reg number 02731769



## 10. Appendix 2 – Guidance notes

#### 10.1. Background

The electricity bill from your Supplier contains an element of charge to cover electricity distribution costs. This distribution charge covers the cost of operating and maintaining a safe and reliable Distribution System that forms the 'wires' that transport electricity between the national transmission system and end users such as homes and businesses. Our Distribution System includes overhead lines, underground cables, as well as substations and transformers.

In most cases, your Supplier is invoiced for the distribution charge and this is normally part of your total bill. In some cases, for example business users, the Supplier may pass through the distribution charge as an identifiable line item on the electricity bill.

Where electricity is generated at a property your Supplier may receive a credit for energy that is exported on to the Distribution System. These credits are intended to reflect that the exported generation may reduce the need for traditional demand led reinforcement of the Distribution System.

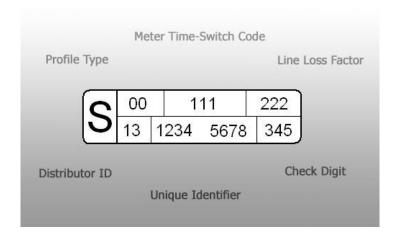
Understanding your distribution charges could help you reduce your costs and increase your credits. This is achieved by understanding the components of the charge to help you identify whether there may be opportunities to change the way you use the Distribution System.

#### 10.2. Meter point administration

We are responsible for managing the electricity supply points that are connected to our Distribution System. Typically, every supply point is identified by a Meter Point Administration Number (MPAN). A few supply points may have more than one MPAN depending on the metering configuration (e.g. a school which may have an MPAN for the main supply and an MPAN for catering).

The full MPAN is a 21 digit number, preceded by an 'S'. The MPAN applicable to a supply point is found on the electricity bill from your Supplier. This number enables you to establish who your electricity distributor is, details of the characteristics of the supply and importantly the distribution charges that are applicable to your premises.

The 21-digit number is normally presented in two sections as shown in the following diagram. The top section is supplementary data which gives information about the characteristics of supply, while the bottom 'core' is the unique identifier.





Generally, you will only need to know the Distributor ID and line loss factor class to identify the distribution charges for your premises. However, there are some premises where charges are specific to that site. In these instances, the charges are identified by the core MPAN. The Distributor ID for Vattenfall Networks is 36. Other Distributor IDs can be referenced in the glossary.

Additionally it can be useful to understand the profile class provided in the supplementary data. The profile class will be a number between 00 and 08. The following list provides details of the allocation of profile classes to types of customers:

- '01' Domestic customers with unrestricted supply
- '02' Domestic customers with restricted load, for example off-peak heating
- '03' Non-domestic customers with unrestricted supply
- '04' Non-domestic customers with restricted load, for example off-peak heating
- '05' Non-domestic maximum demand customers with a Load Factor of less than 20%
- '06' Non-domestic maximum demand customers with a Load Factor between 20% and 30%
- '07' Non-domestic maximum demand customers with a Load Factor between 30% and 40%
- '08' Non-domestic maximum demand customers with a Load Factor over 40% or non-half hourly metered generation customers
- '00' Half-hourly metered demand and generation customers

Unmetered Supplies will be allocated to profile class 01, 08 and 00 depending on the type of load or the measurement method of the load.

The allocation of the profile class will affect your charges. If you feel that you have been allocated the wrong profile class, please contact your Supplier as they are responsible for this.

## 10.3. Your charges

All distribution charges that relate to our Distributor ID 36 are provided in this statement.

You can identify your charges by referencing your line loss factor class, from Annex 1. If the MPAN is for a Designated EHV Property, then the charges will be found in Annex 2. In a few instances, the charges may be contained in Annex 3. When identifying charges in Annex 2, please note that some line loss factor classes have more than one charge. In this instance you will need to select the correct charge by cross referencing with the core MPAN provided in the table.

Once you have identified which charge structure applies to your MPAN then you will be able to calculate an estimate of your distribution charge using the calculator provided in the spreadsheet 'Schedule of charges and other tables' found in the sheet called 'Charge Calculator'. This spreadsheet can be downloaded from <a href="https://networks.vattenfall.co.uk">https://networks.vattenfall.co.uk</a>.

#### 10.4. Reducing your charges

The most effective way to reduce your energy charges is to reduce your consumption by switching off or using more energy efficient appliances. However, there are also other potential opportunities to reduce your distribution charges; for example, it may be beneficial to shift demand or generation to a better time period. Demand use is likely to be



cheaper outside peak periods and generation credits more beneficial, although the ability to directly benefit will be linked to the structure of your supply charges.

The calculator mentioned above provides the opportunity to establish a forecast of the change in distribution charges that could be achieved if you are able to change any of the consumption related inputs.

#### 10.5. Reactive power and reactive power charges

Reactive power is a separately charged component of connections that are half hourly metered. Reactive power charges are generally avoidable if 'best practice' design of the properties' electrical installation has been provided in order to maintain a power factor between 0.95 and unity at the Metering Point.

Reactive Power (kVArh) is the difference between working power (active power measured in kW) and total power consumed (apparent power measured in kVA). Essentially it is a measure of how efficiently electrical power is transported through an electrical installation or a Distribution System.

Power flowing with a power factor of unity results in the most efficient loading of the Distribution System. Power flowing with a power factor of less than 0.95 results in much higher losses in the Distribution System, a need to potentially provide higher capacity electrical equipment and consequently a higher bill for you the consumer. A comparatively small improvement in power factor can bring about a significant reduction in losses since losses are proportional to the square of the current.

Different types of electrical equipment require some 'reactive power' in addition to 'active power' in order to work effectively. Electric motors, transformers and fluorescent lighting, for example, may produce poor power factors due to the nature of their inductive load. However, if good design practice is applied then the poor power factor of appliances can be corrected as near as possible to source. Alternatively, poor power factor can be corrected centrally near to the meter.

There are many advantages that can be achieved by correcting poor power factor. These include: reduced energy bills through lower reactive charges, lower capacity charges and reduced power consumption and reduced voltage drop in long cable runs

#### 10.6. Site-specific EDCM charges

A site classified as a Designated EHV Property is subject to a locational based charging methodology (referred to as EDCM) for higher voltage network users. Distributors use two approved approaches: Long Run Incremental Cost (LRIC) and Forward Cost Pricing (FCP). We mirror the approach used by the host DNO in the distribution services area. The EDCM will apply to Customers connected at Extra High Voltage or connected at High Voltage and metered at a high voltage substation.

EDCM charges and credits are site-specific, reflecting the degree to which the local and higher voltage networks have the capacity to serve more demand or generation without the need to upgrade the electricity infrastructure. The charges also reflect the networks specifically used to deliver the electricity to the site as well as the usage at the site. Generators with non-intermittent output and deemed to be providing beneficial support to our networks may qualify to receive credit.

The charges under the EDCM comprise of the following individual components:

- a) Fixed charge This charge recovers operational costs associated with those connection assets that are provided for the 'sole' use of the customer. The value of these assets is used as a basis to derive the charge.
- b) **Capacity charge (pence/kVA/day)** This charge comprises the relevant FCP/LRIC component, the National Grid Electricity Transmission cost and other regulated costs.



Capacity charges are levied on the MIC, MEC, and any exceeded capacity. You may wish to review your MIC or MEC periodically to ensure it remains appropriate for your needs as you may be paying for more capacity than you require. If you wish to make changes contact us via the information in this document.

The FCP/LRIC cost is locational and reflects our assessment of future network reinforcement necessary at the voltage of connection (local) and beyond at all higher voltages (remote) relevant to the customer's connection. This results in the allocation of higher costs in more capacity congested parts of the network reflecting the greater likelihood of future reinforcement in these areas, and the allocation of lower costs in less congested parts of the network. The local FCP/LRIC cost is included in the capacity charge.

Our regulated costs include direct and indirect operational costs and a residual amount to ensure recovery of our regulated allowed revenue. The capacity charge recovers these costs using the customer usage profile and the relevant assets being used to transport electricity between the source substation and customer's Metering Point.

c) Super-red unit charge (pence/kWh) - This charge recovers the remote FCP/LRIC component. The charge is positive for import and negative for export which means you can either reduce your charges by minimising consumption or increasing export at those times. The charge is applied to consumption during the Super-red time period as detailed in Annex 2.

Future charge rates may be affected by consumption during the Super-red period, therefore reducing consumption in the Super-red time period may be beneficial.

**Reactive Power** -The EDCM does not include a separate charge component for any reactive power flows (kVAr) for either demand or generation. However, the EDCM charges do reflect the effect on the network of the customer's power factor, for example unit charges can increase if your site power factor is poor (lower than 0.95). Improving your site's power factor will also reduce the maximum demand (kVA) for the same power consumed in kW thus providing scope to reduce your agreed capacity requirements.



- Annex 1 Schedule of charges for use of the distribution system by LV and HV Designated Properties
- Annex 2 Schedule of charges for use of the distribution system by Designated EHV Properties (including LDNOs with Designated EHV Properties/end-users)
- Annex 3 Schedule of charges for use of the distribution system by preserved/additional LLF classes
- Annex 4 Charges applied to LDNOs with LV and HV end-users
- Annex 5 Schedule of line loss factors
- Annex 6 Addendum to charging statement detailing charges for new Designated EHV Properties

As we operate across as GSPs / all DNO areas, spreadsheets for the Annexes listed above have been created for each. These can be found at: <a href="https://networks.vattenfall.co.uk">https://networks.vattenfall.co.uk</a>

MPAN ID	Name	Operator	GSP Group ID
10	Eastern England	UK Power Networks / EPN	A
11	East Midlands	Western Power Distribution	В
12	London	UK Power Networks / LPN	С
13	Merseyside and Northern Wales	ScottishPower	D
14	West Midlands	Western Power Distribution	E
15	North Eastern England	Northern Powergrid	F
16	North Western England	Electricity North West	G
17	Northern Scotland	SSE Power Distribution	Р
18	Southern Scotland	<u>ScottishPower</u>	N
19	South Eastern England	UK Power Networks / SPN	J
20	Southern England	SSE Power Distribution	Н
21	Southern Wales	Western Power Distribution	К
22	South Western England	Western Power Distribution	L
23	Yorkshire	Northern Powergrid	М